# Welcome to Poe Middle School!



Virtual Orientation September 3, 2020

# Welcome! Welcome message from your principal,

Mr. Pannutti





Welcome!
Welcome message from
administrators and
counselors



### Class Check-In

#### Which meme are you?

(answer in chat)



1

2





3

#### Advisory: the what, the when, the why

- All students will have advisory during their 4th period
- If you have ANY questions at all about ANYTHING school related, contact your advisory teacher!





look different

Click to listen and see

#### Weekly Schedule At a Glance

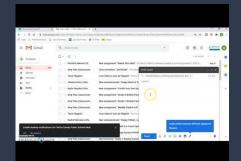
Each class is 80 mins

	Monday	80 mins	Tuesday Odd/Black	Wednesday Even/Gold	Thursday Odd/Black	Friday Even/Black
7:30-8:00	Advisory Check-in	7:30-8:50	Period 1	Period 2	Period 1	Period 2
8:15-10:15	Office Hours: 8:15-8:45 Social Studies 8:30-9:00 Math 9:15-9:45 Literacy 9:30-10:00 Science 9:45-10:15 World Lang 10:00-10:30 Electives	9:05-10:25	Period 3	Period 4 (Advisory)	Period 3	Period 4 (Advisory)
10:15-11:00	Raven Time	10:25-11:20	Lunch	Lunch	Lunch	Lunch
11:15-11:45	Lunch	11:20-12:40	Period 5	Period 6	Period 5	Period 6
11:45-2:15	Asynchronous work time	12:55-2:15	Period 7	Period 8	Period 7	Period 8
Monda	ays will					

<sup>\*</sup>You will have 7 classes + Advisory (4th period)

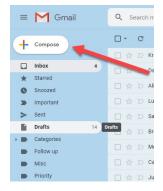
# What are you wondering?

# How to check your school email



Click to listen and see

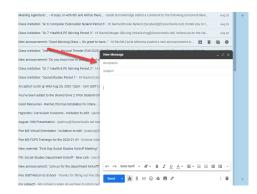
. You can find your email by clicking on your "waffle" and then the gmail icon.



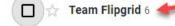
3. Start typing the name of who you want to send your email to.



2. If you want to write an email, click this button.



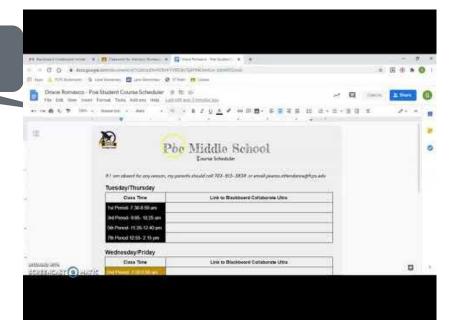
4. Careful! Some emails are hidden!!



Your video is now on Flipgrid! - You're or

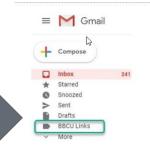
# Let's set For step by step instructions, click to live links match together

		or email poems.attendance@fcps.edu			
uesday/Thursday					
Class Time	Link to Blackboard Collaborate Ultra				
1st Period- 7:30-8:50 am					
3rd Period- 9:05- 10:25 am					
5th Period- 11:20-12:40 pm					
7th Period 12:55- 2:15 pm					
Vednesday/Friday					
Class Time	Link to Blackhoa	ard Collaborate Ultra			
2nd Period- 7:30-8:50 am	Link to blackboa	nu conaborate onta			
th Period- 9:05- 10:25 am	Go to your Advisory Google Classroom for the google meet link				
Sth Period- 11:20-12:40 pm	Ou to your Advisory Google Classiconi	Tot the google meet link			
8th Period- 12:55- 2:15 pm					
5411 G160 12.55 2.15 pm					
	Teacher Office Hour	re			
	reaction office float	13			
	her is posted on their Google classroom.				
	her is posted on their Google classroom.				
he office hours for each teac pace below so you have it al Teacher Name	her is posted on their Google classroom.				
pace below so you have it al	her is posted on their Google classroom. I in one document.	You can put them all in one place in the			
pace below so you have it al	her is posted on their Google classroom. I in one document.	You can put them all in one place in the			
pace below so you have it al	her is posted on their Google classroom. I in one document.	You can put them all in one place in the			




\*Don't forget to save this document to your favorites bar!

Can't find your BBC links'
Check here!



# What are you wondering?

### Live Classes in BBC

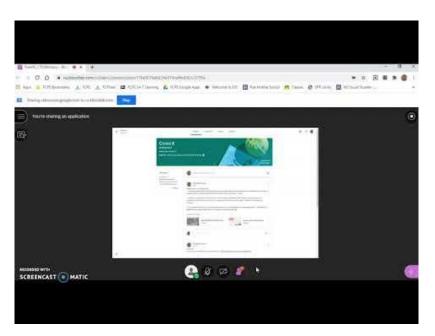


Do's and Don'ts of BBC classes

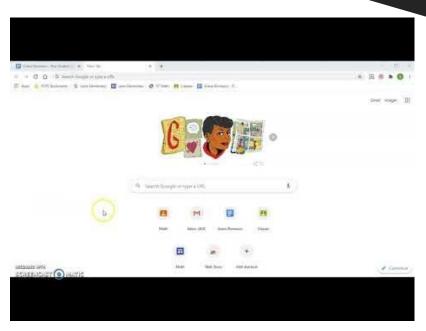
#### Live Classes: BBCU







Use the raise hand feature and wait to be called upon



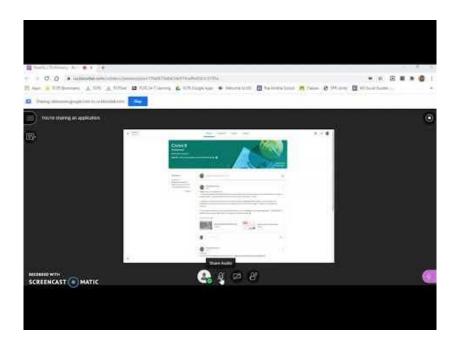
Arrive on time by clicking on the link

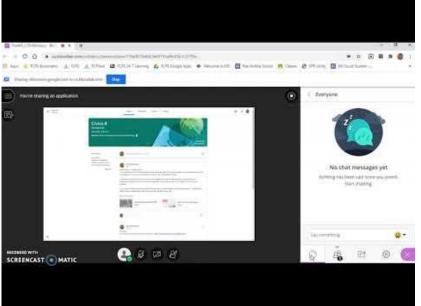
Watch me!

#### Live Classes: BBCU









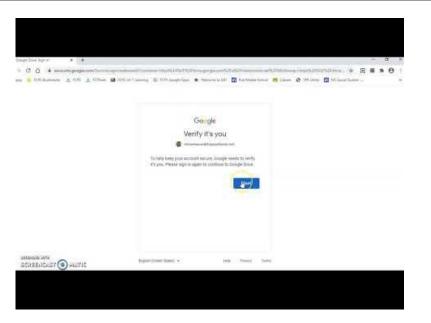
Mute your mic when you are not speaking

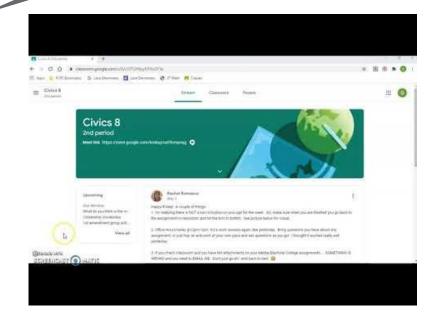
Use the chat and be appropriate

### Google classroom

Click each of these to see it in action







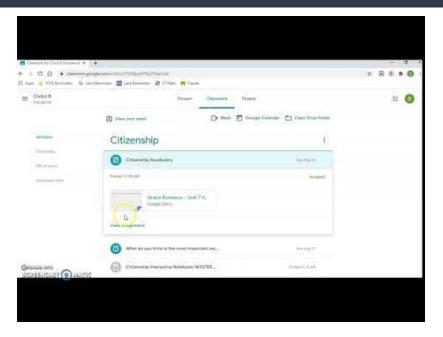
See all of your classes at once

Find announcements from your teacher in the "Stream"

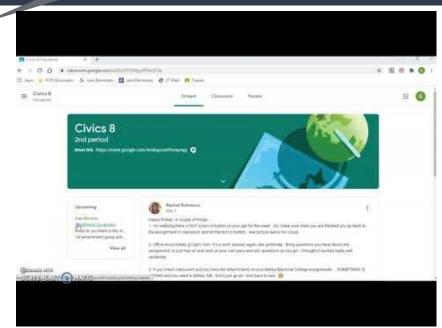
## Google classroom

Click each of these to see it in action





Find assignments and materials in "classwork"



Check on your upcoming due dates

# What are you wondering?

## Staff Video Directory

Click on the icon to access our flipgrid

